# **DATASHEET**

Name:

Type: Designed by: Pendant Light Chiaramonte Marin

**KNOT** 



#### **DESCRIPTION**

Knot is a collection of stately pendent lights that appose two dramatically dissimilar materials. The design combines coarse natural fibre with smooth, transparent handblown glass to arouse a contrast a sstriking as it is dignified.

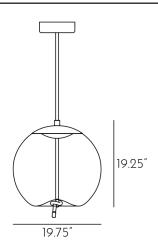
#### TECH. DESCRIPTION

The light compreises a glass shade, leather suspension straps, and tubular LED module with triplex opal glass diffusor. The LED module uses a Brokis connector. The entire assembly is secured with dural endcaps. The light is hung from a ceiling canopy, which also houses the electronics and terminal connectors.



#### **CERTIFICATES**







9.25"

# CONSTRUCTION SPECIFICATIONS

Weight: Construction material: Cord Length:

Mounting: Environment:

ELECTRICAL SPECIFICATIONS

Input voltage [V]:
Frequency [Hz]:
Max. power [W]:
Coverage IP:
Socket:
Light source:
Energy class:

# Knot Sfera

12 kg Glass, metal, linen rope Individual, max. 5,000 mm Ceiling

Product ID: PC1016

100 - 240 V 50-60 Hz 15 W 20

Indoor

LED module

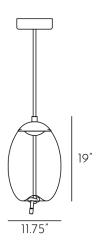
A+

### Knot Disco

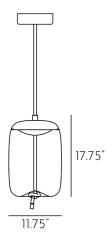
12 kg Glass, metal, linen rope Individual, max. 5,000 mm Ceiling Indoor

100 - 240 V 50-60 Hz 15 W 20 LED module -A+









Product ID: PC1019

### CONSTRUCTION SPECIFICATIONS

Weight:

 $Construction\ material:$ 

Cord Length: Mounting:

Environment:

### **E**LECTRICAL SPECIFICATIONS

Input voltage [V]: Frequency [Hz]: Max. power [W]: Coverage IP: Socket: Light source:

Energy class:

### **Knot UOVO**

7 kg

Glass, metal, linen

Individual, max. 5,000 mm

Ceiling Indoor

100 - 240 V 50-60 Hz

15 W 20

LED module

A+

# Knot Cilindrop

7 kg

Glass, metal, linen

Individual, max. 5,000 mm

Ceiling Indoor

100 - 240 V

50-60 Hz 15 W

20

LED module

-A+

### LED SOURCE

Type

Lamp wattage [W] Input voltage [V] Energy class Flux [Im]

Light colour [K] CRI

Lifespan [h] Dimmable LED module

14 W 24 VDC A+ 1816 lm 2700K 80+ 20,000 hr

yes



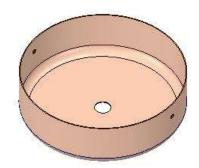
Product ID: CM4015



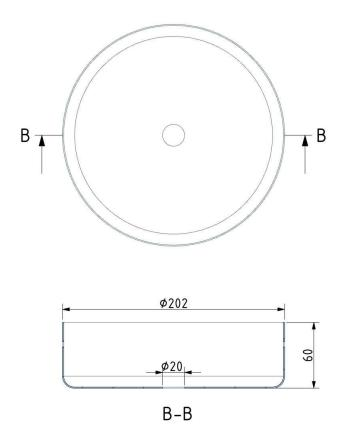
# **CEILING CANOPY**

**Dimensions Ø x w [in/mm]** 8" x 2.35" / 202 x 60 mm Weight [kg] Material

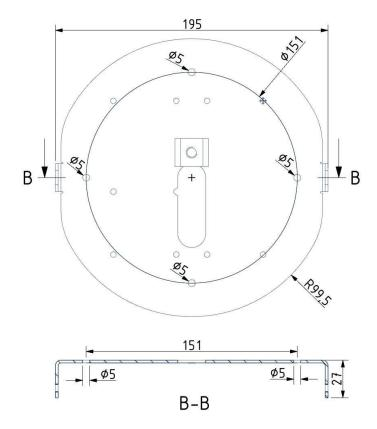
1.15 kg metal



# **Drawing**



# **Canopy bracket**





# **PRODUCT DETAILS**

### **Glass Colour**

Transparent glass	CGC23
Smoke grey - transparent glass	CGC516
Smoke brown - transparent glass	CGC538
Opaline - transparent glass	CGC38

### Glass Surface

Glossy finish	CGSU66
Matte inner glass finish	CGSU880

# **Body Finishes**

Copper	CCS584
Brass	CCS69
Chrome black	CCS959
Brushed stainless steel	CCS68
Black matte powder coating with structure	CCS2673

### **Canopy Finishes**

Copper	CCSC896
Brass	CCSC897
Chrome black	CCSC975
Brushed stainless steel	CCSC974
Black matte powder coating with structure	CCSC2674

### Rope

Rope - natural	CRP970

#### **LED Source**

24V, LED, 14W, 2700K, 1660lm,	LEDS982	
RA80+, DIM		

#### Dimmable version

Non-dimmable version	CEDV1457
RF system - remote control version	CEDV1461
PWM Single	CEDV1459
1-10V	CEDV1460
DALI version	CEDV1458
AC phase-out	CEDV1730

